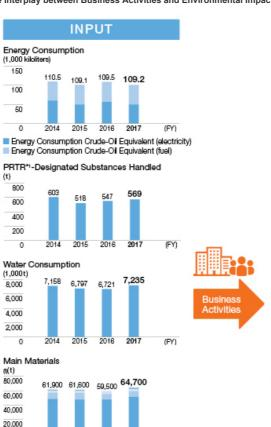
## **Interplay between Business Activities and Environmental Impact**

Fuji Electric is constantly working toward more efficient use of resources and energy and the reduction of waste throughout all of its business activities. We are also proactive in our efforts to be more environmentally conscious across the entire product and service lifecycle.

Mapping the Interplay between Business Activities and Environmental Impact in Japan



\*1 Pollutant Release and Transfer Register Law

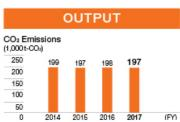
2015

2016 2017

Ferrous ■ Non-Ferrous ■ Plastic ■ Rubber, Other

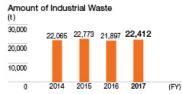
2014

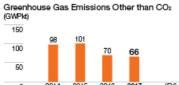
- \*2 Wastewater emissions refer to volume of water discharged into rivers and other natural environments.
- \*3 The amount of waste sent to landfills and the amount of waste recycled are internal figures from the amount of waste generated.

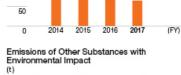












(-)			
NOx	2.6	COD	3.6
SOx	0.022	Nitrogen	4.1
BOD	1.8	Phosphorus	0.4

